

Understanding CIE *L*a*b Colour Space

For information applicable to KYDEX® FST please refer to 300 series technical briefs.

TB - 130-A

CIE *L*a*b Colour Space

Because one person's view of colour may differ from others, visual colour matching is extremely subjective. Xrite (1997), a manufacturer of spectrophotometers explains "This can lead to confusion and frustration between customers, suppliers, vendors, production, and management." CIE Lab Colour Space can be used to measure colour quantitatively.

Since Isaac Newton discovered that white light contained all the colours of the spectrum in 1666 (Beretta, G. pg. 17), people have been trying to adequately describe colour in a quantifiable and reproducible way. Light moves as a wave, with wavelengths from 360-750 nanometers visible to the naked eye. When we see something as a certain colour, what we are actually seeing are the reflected colours that are not absorbed by the object.

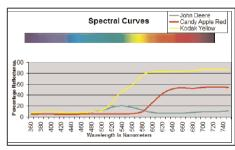


Figure 1

How does this work?

Let us take, for example, three common colours: John Deere Green, Candy Apple Red, and Kodak Yellow. You have likely seen these colours before and can picture them in your mind. When we shine light on something, it reflects some of it back. The mixture of wavelengths it reflects and the strength of that reflection is plotted as a spectral curve. Figure 1 shows the spectral curve (as a reflected percentage) of these three colours under cool white fluorescent light.

The two major factors in how we see colour are the lighting source and the quality of the viewer's colour vision. The lighting source can radically affect the appearance of a colour sample. Although two samples may appear to be the same colour under sunlight, putting them under fluorescent light may make them look significantly different. This difference between samples under different lighting sources is called metamerism, which can lead to problems in colour matching. If we make a colour match in the *L*a*b under fluorescent lighting and the customer compares those colours by an office window it may look like a poor match.

In this case, we lack both a standard observer and a standard light source, and we are comparing apples to oranges. To eliminate such discrepancies CIE *L*a*b Colour Space was developed to standardize and quantify objectively how we measure a colour.

Colours are measured in the CIE *L*a*b system with a standard illuminant; the most common being CWF2 - Cool White Fluorescent (such as used in an office building), and D65 – Daylight. These standards are the same anywhere in the world, and are independent of local conditions. They are traceable back to a known standard, and calibrated regularly.

With standardization of the lighting source the most subjective of part of the equation is still left open - that of the standard observer. In the CIE *L*a*b Colour Space colour is measured electronically, not with the human eye. The machine, called a spectrophotometer, reads the colour and records the spectral data. Since this machine is calibrated with a standard, all spectrophotometer readings can be compared regardless of who took them or when. Using this data, the machine mathematically derives the colour's position in the CIE *L*a*b colour space.

SEKISUI SPI

ISO 9001:2008 and 14001:2004 Certified

Customer Service

6685 Low St, Bloomsburg, PA 17815 USA Phone: 800.325.3133, +1.570.389.5810 Outside the US: +1.570.389.5814 Fax: 800.452.0155, +1.570.387.7786 Email: info@sekisui-spi.com

Technical Service

Phone: 800.682.8758 Fax: +1.570.387.8722 Outside the US: +1.570.387.6997 techservice@sekisui-spi.com

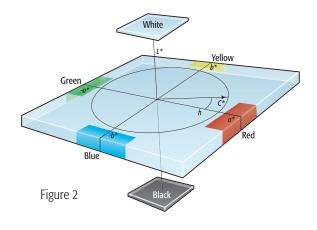
sekisui-spi.com



Understanding CIE *L*a*b Colour Space For information applicable to KYDEX* FST please refer to 300 series technical briefs.

TB - 130-A

CIE *L*a*b **Colour Space**



Interpretation of the CIE *L*a*b **Colour Space**

CIE *L*a*b envisions a three dimensional space, with three axes, represented in Figure 2 (Eye-Colour. 2002)

*L is the light and dark axis. It can be thought of as the average value of a spectral curve, with 0 representing no reflection (black) and 100 representing high reflection (white).

*a is the red and green axis. A positive *a value indicates a colour is red. A negative value indicates green.

*b is the yellow to blue axis. A positive *b value indicates a colour is yellow. A negative value indicates blue.

Taken together, these three numbers represent a particular colour that can be compared anywhere in the world. Our three common colours under CWF2 using the CIE *L*a*b Colour Space yield the results shown below.

Interpretation of the CIE *L*a*b **Colour Space**

	*L	*a	*b
John Deere Green	44.48	-18.62	22.33
Candy Apple Red	46.68	37.06	32.77
Kodak Yellow	82.61	14.63	80.45

After establishing standards for a given colour, we can then begin to compare them. Below, in Figure 3 are spectral data from a production lot compared to a standard.

SEKISUI SPI

ISO 9001:2008 and 14001:2004 Certified

Customer Service

6685 Low St, Bloomsburg, PA 17815 USA Phone: 800.325.3133. +1.570.389.5810 Outside the US: +1.570.389.5814 Fax: 800.452.0155, +1.570.387.7786 Email: info@sekisui-spi.com

Technical Service

Phone: 800.682.8758 Fax: +1.570.387.8722 Outside the US: +1.570,387.6997 techservice@sekisui-spi.com

sekisui-spi.com

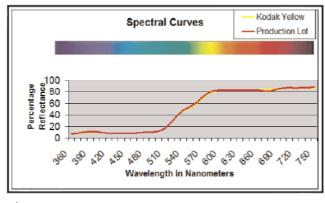


Figure 3



Understanding CIE *L*a*b Colour Space

For information applicable to KYDEX® FST please refer to 300 series technical briefs.

TB - 130-A

Using CIE *L*a*b

Using the CIE*L*a*b system we can look at the *L*a*b values and calculate the differences as seen below. Since we can quantify the standard, the production lot, and the difference, we have a reference to communicate, and ensure the quality of the colour. In this case, the Production Lot is slightly lighter, less red, and more yellow than our standard. These differences are called deltas. Derived from these deltas is another measure called Delta E, which signifies the overall colour difference.

	*L	*a	*b
Kodak Yellow	82.61	14.63	80.45
Production Lot	82.11	14.11	81.57
Difference	0.5	-0.53	1.11

References

Xrite. (1997). A guide to Understanding Color Tolerancing, L10-024.pdf retrieved online February 24, 2003, at http://www.xrite.com/HelpDesk/DocDetail.ASP?DocNr=152

Beretta, Giordano. (2000). Understanding Color, UnderstandColor.pdf retrieved online February 24, 2003, at http://www.inventoland.net/imaging/uc/understandColor.pdf

Eye-Color. (2002). Color Spaces, CIELab_65percent.jpg retrieved online February 24, 2003, at http://www.i1colour.com/knowledge/measuring color.asp

SEKISUI SPI

ISO 9001:2008 and 14001:2004 Certified

Customer Service

6685 Low St, Bloomsburg, PA 17815 USA Phone: 800.325.3133, +1.570.389.5810 Outside the US: +1.570.389.5814 Fax: 800.452.0155, +1.570.387.7786 Email: info@sekisui-spi.com

Technical Service

Phone: 800.682.8758 Fax: +1.570.387.8722 Outside the US: +1.570.387.6997 techservice@sekisui-spi.com

sekisui-spi.com

Because we cannot anticipate or control the many different conditions under which this information and our products may be used, we do not guarantee the applicability of the accuracy of this information or the suitability of our products in any given situation. Users should conduct their own tests to determine the suitability of each product for their particular purposes. Data in the physical property table represents typical values and are to serve only as a guide for engineering design. Results are obtained from specimens under ideal laboratory conditions. Right to change physical properties as a result of technical progress is reserved. THE PRODUCTS DISCUSSED ARE SOLD WITHOUT WARRANTY OF MERCHANTABILITY OR FITNESS FOR A PARTICULAR USE, EITHER EXPRESSED OR IMPLIED, EXCEPT AS PROVIDED IN OUR STANDARD TERMS AND CONDITIONS OF SALE. Buyer assumes all responsibility for loss or damage arising from the handling and use of our products, whether done in accordance with directions or not. In no event shall the supplier or the manufacturer be liable for incidental or consequential damages. Also, statements concerning the possible use of our products are not intended as recommendations to use our products in the infringement of any patent. Consult local code and regulatory agencies for specific requirements regarding code compliance, transporting, processing, recycling and disposal of our product. Product not intended for use as a heat resistant surface. Texture, product grade and other conditions may cause variations in appearance.

This information supersedes all previously published data.